Data and opinions as of June 30, 2025

NEI perspectives: mid-year monitor

Market rebound underscores a key lesson – staying invested matters. The first half of 2025 demonstrated how quickly sentiment can shift, with equity markets recovering sharply after policy changes. Bottom line: Remaining invested through uncertainty positioned clients to benefit from the upside.

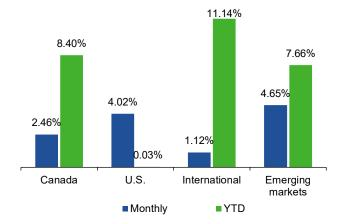
Bond and equity markets send mixed signals. Equities rebounded strongly in Q2, while bonds remained under pressure—revealing a disconnect in investor sentiment. **Bottom line:** This divergence reinforces the need for disciplined diversification not just between asset classes, but also within them.

Equity valuations and earnings growth present a nuanced opportunity - focus on selectivity. U.S. earnings remain robust, supporting higher valuations while international markets offer cheaper valuations with more modest growth. Bottom line: A selective, regionally diversified equity approach can balance risk and opportunity.

A tale of two quarters: from tariff turbulence to market recovery

The first half of 2025 has presented investors with a rapidly shifting landscape shaped by macroeconomic uncertainty and geopolitical developments. Equity markets began the year under pressure as concerns over renewed tariffs dampened investor sentiment, triggering broad-based declines in the first quarter. However, sentiment turned sharply in the second quarter after the U.S. administration announced a 90-day tariff pause on April 9. That day, the S&P 500 surged 9.5% – its best single-day performance since 2008. As confidence returned, equity markets broadly regained their footing and by the end of June major indices were trading near-all time highs, reflecting a combination of renewed optimism, resilient corporate earnings and a recalibration of risk expectations. Meanwhile, bond markets were more muted as rising yields weighed on bond prices. Gold emerged as a standout performer, benefiting from increased demand as a safe-haven asset amid rising uncertainty, a weaker U.S. dollar, and strong central bank purchases.

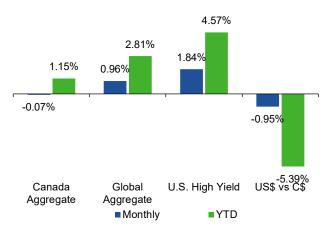
Equity returns (in C\$)



Canada: MSCI Canada Index TR: U.S.: MSCI USA Index TR International: MSCI EAFE Index TR; Emerging markets: MSCI Emerging Markets Index TR.

Source: Morningstar Direct.

Fixed income and currency returns (in C\$)



Canada Aggregate: Bloomberg Barclays Canada Aggregate Bond Index; Global Aggregate: Bloomberg Barclays Global Aggregate Bond Index; U.S. High Yield: Bloomberg Barclays U.S. High Yield

Source: Morningstar Direct.

Stay on target, but diversify within asset classes

Market movements this year have reinforced two essential investment principles: the importance of diversification and the value of remaining fully invested through volatility. The dramatic turnaround in equities between the first and second quarters is a vivid reminder that markets can rebound swiftly, often on a single headline. The April 9 rally served as a perfect example – investors who had moved to the sidelines during the Q1 downturn would have missed a substantial portion of the year's gains.

25% 20% 15% 10% 5% 0% -5% -10% -15% -20% -25% Nasdaq World S&P 500 MSCI EM MSCI EAFE Gold ■YTD April 8 ■ April 8 - Today

Chart 1: Drastic shift in sentiment

Source: Bloomberg.

The market has shown a significant recovery, particularly in the second guarter of 2025, driven by positive sentiment shifts and strong earnings reports. However, this recovery comes with a backdrop of considerable uncertainty. Factors such as ongoing tariff negotiations, inflation concerns, and geopolitical tensions continue to pose risks. Additionally, the rapid rebound has led to high valuations, especially in the U.S. equity market, which may not fully account for potential downside risks.

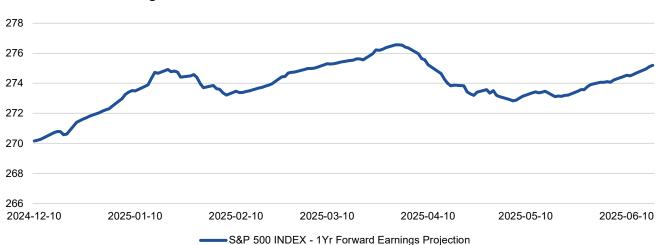


Chart 2: S&P 500 earnings

Source: Bloomberg.

Bottom line: Markets can pivot quickly in response to policy shifts, but staying invested in your target asset class mix is essential for long-term growth, but it's equally important to diversify within those asset classes to manage risk and enhance returns. By maintaining a balanced allocation across equities, fixed income, and alternatives, you can navigate market volatility more effectively. Within each asset class, consider diversifying across regions, sectors, and investment styles.

Diverging market signals call for caution

While equity markets have recovered much of their early-year losses, the bond market has continued to face headwinds. This disconnect is primarily driven by differing investor expectations and reactions to economic indicators. Equity markets have been buoyed by positive earnings reports and sentiment shifts, particularly following tariff pauses and better-than-expected inflation data. Conversely, bond markets have been influenced by rising interest rates and concerns over long-term inflation and debt sustainability, leading to higher yields and lower bond prices.

110 105 100 95 90 85 80 2025-04-12 2025-04-16 2025-04-18 2025-05-06 2025-05-10 2025-05-14 2025-05-16 2025-05-18 2025-06-05 2025-04-02 2025-04-08 2025-04-10 2025-04-14 2025-04-26 2025-04-28 2025-04-30 2025-05-02 2025-05-08 2025-05-12 2025-05-26 2025-05-28 2025-04-04 2025-04-20 2025-04-22 2025-04-24 2025-05-04 2025-05-20 2025-05-22 2025-05-24 2025-05-30 2025-06-03 2025-06-07 2025-06-09 2025-06-0 Long Term Bonds S&P 500

Chart 3: Long bond investors more pessimistic

Source: Bloomberg.

Bottom line: With equities pricing in optimism and bonds reflecting caution, a balanced allocation is key. Shortduration bonds can reduce rate sensitivity while maintaining stability and income potential—and considering dynamic bond strategies can help portfolios adapt to shifting market rate environments and capitalize on global fixed income opportunities.

Evaluate regional equity opportunities with a focus on valuation

Corporate earnings across North America have shown resilience, with forward earnings growth expectations in the range of 6-7% over the next 12 months. This strong earnings base continues to support equity valuations, but with U.S. stock prices already elevated, downside risk has increased.

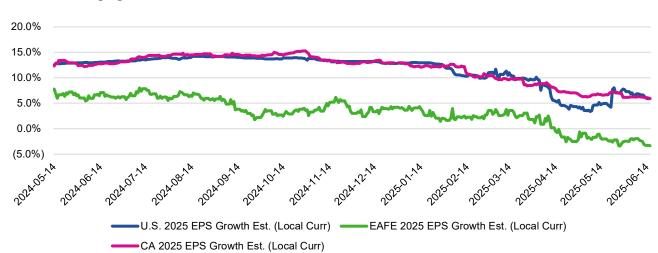


Chart 4: Earnings growth estimates for the U.S., Canada, and EAFE

Source: Bloomberg.

In contrast, international markets—particularly in Europe and select emerging economies—offer more attractive valuation levels. While earnings growth expectations are more modest outside North America, these regions present a cushion against downside risk due to their lower entry prices. Recent economic data has also shown positive momentum in the European Union, with upside surprises in growth indicators. Meanwhile, the U.S. and Canadian economies are showing more subdued activity, reinforcing the value of geographic diversification.

Bottom line: As U.S. equity valuations stretch higher, consider increasing international exposure where valuations are more attractive, while remaining selective within North American equities where fundamentals remain strong but valuation risk is elevated. A regionally diversified equity approach offers better downside protection and positioning for global recovery trends.

As we enter the second half of 2025, market volatility remains a defining feature—but so do opportunities for disciplined investors. Advisors play a critical role in helping clients navigate uncertain conditions by focusing on long-term strategy over short-term noise. Diversification remains the cornerstone of portfolio resilience, as different regions and asset classes continue to react differently to economic and policy developments. Strong fundamentals in North America, attractive valuations abroad, and selective bond opportunities offer a wide range of tools for building client portfolios that can weather volatility while remaining positioned for growth.

Data and opinions as of June 30, 2025.

©2025 Morningstar. All Rights Reserved. The information contained herein: (1) is proprietary to Morningstar Research Services LLC, Morningstar, Inc. and/or their content providers; (2) may not be copied or distributed; and (3) is not warranted to be accurate, complete or timely. Neither Morningstar Research Services, Morningstar nor their content providers are responsible for any damages or losses arising from any use of this information. Access to or use of the information contained herein does not establish an advisory or fiduciary relationship with Morningstar Research Services, Morningstar, Inc. or their content providers. Past performance is no guarantee of future results.

This material is for informational and educational purposes and it is not intended to provide specific advice including, without limitation, investment, financial, tax or similar matters. The views expressed herein are subject to change without notice as markets change over time. Information herein is believed to be reliable but NEI does not warrant its completeness or accuracy. Views expressed regarding a particular security, industry or market sector should not be considered an indication of trading intent of any funds managed by NEI Investments. Forward-looking statements are not guaranteed of future performance and risks and uncertainties often cause actual results to differ materially from forward-looking information or expectations. Do not place undue reliance on forward-looking information.

Commissions, trailing commissions, management fees and expenses all may be associated with mutual fund investments. Please read the prospectus and/or Fund Facts before investing. The indicated rates of return are the historical annual compounded total returns including changes in unit value and reinvestment of all distributions and do not take into account sales, redemption, distribution or optional charges or income taxes payable by any security holder that would have reduced returns. Mutual funds are not guaranteed, their values change frequently and past performance may not be repeated.

The MSCI information may only be used for your internal use, may not be reproduced or re-disseminated in any form and may not be used as a basis for or a component of any financial instruments or products or indices. None of the MSCI information is intended to constitute investment advice or a recommendation to make (or refrain from making) any kind of investment decision and may not be relied on as such. Historical data and analysis should not be taken as an indication or guarantee of any future performance, analysis, forecast or prediction. The MSCI information is provided on an "as is" basis and the user of this information assumes the entire risk of any use made of this information. MSCI, each of its affiliates and each other person involved in or related to computing, or creating any MSCI information (collectively, the "MSCI Parties") expressly disclaims all warranties (including, without limitation, any warranties of originality, accuracy, completeness, timeliness, non-infringement, merchantability and fitness for a particular purpose) with respect to this information. Without limiting any of the foregoing, in no event shall any MSCI Party have any liability for any direct, indirect, special, incidental, punitive, consequential (including, without limitation, lost profits) or any other damages.

NEI Investments is a registered trademark of Northwest & Ethical Investments L.P. ("NEI LP"). Northwest & Ethical Investments Inc. is the general partner of NEI LP and a wholly-owned subsidiary of Aviso Wealth Inc. ("Aviso"). Aviso is the sole limited partner of NEI LP. Aviso is a wholly-owned subsidiary of Aviso Wealth LP, which in turn is owned 50% by Desjardins Financial Holding Inc. and 50% by a limited partnership owned by the five Provincial Credit Union Centrals and The CUMIS Group Limited